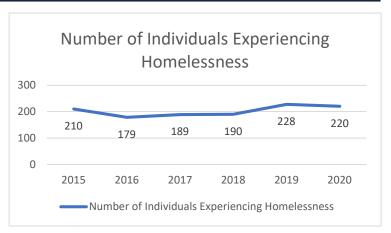
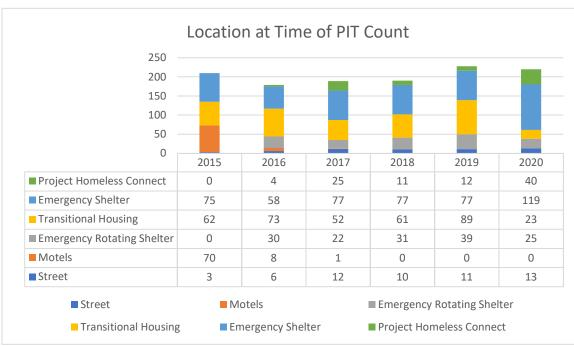
2020 Harford County (MD-502) Homeless Point-in-Time Count

Harford Community Action Agency leads the annual Point-in-Time (PIT) Count during the last 10 days in January. This count captures the number of individuals experiencing homelessness on the streets and in shelters on a single night. This year's count took place on January 22, 2020.





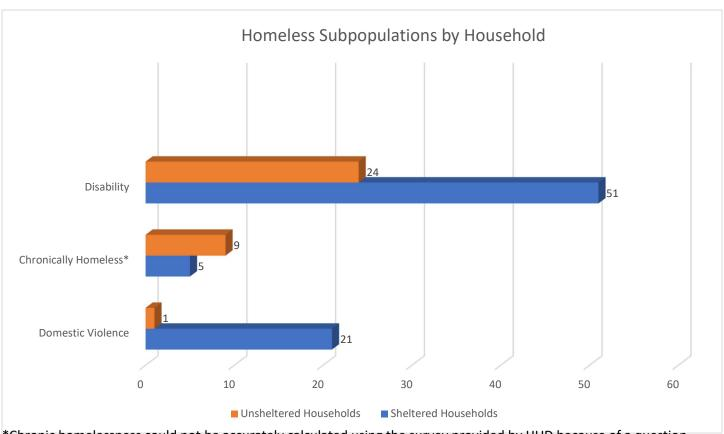
*In 2019, Harford Family House changed many of their housing units from a Transitional Housing designation to an Emergency Shelter Designation, thus resulting in a sharp decrease in TH numbers and sharp increase in ES numbers for 2020's PIT Count.

Demographic Information of the PIT Count

		GENDER	RACE			
Male	102	46%	American Indian/Alaskan Native	5	2%	
Female	100	45%	Black/African American	81	37%	
Transgender	1	<1%	White	105	48%	
Unknown	17	8%	2 or More Races	4	2%	
			Other	4	2%	
			Unknown	21	9%	
		VETERAN	Етнисту	ETHNICITY		
No	186	85%	Hispanic/Latino	14	6%	
Yes	10	5%	Not Hispanic/Latino	182	83%	
Unknown	24	10%	Unknown	24	11%	

HOUSEHOLD COMPOSITION

Total Households = 137 30 Households with Children = 104 people 107 Households without Children = 116 people 47% of those experiencing homelessness were in households with children



*Chronic homelessness could not be accurately calculated using the survey provided by HUD because of a question error. These numbers represent those who could be calculated through the HUD formula. This number will necessarily rise next year to look more similar to other years.

